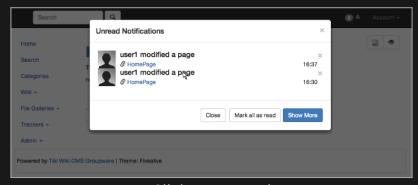
Notifications

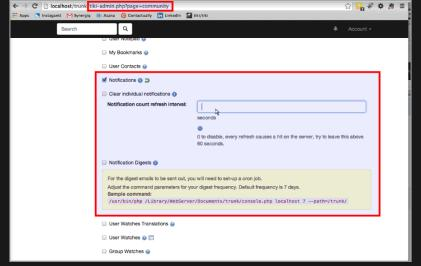
Note: Notifications were introduced in **Tiki13** and were expected to replace the similar feature "**User Watches**" in **Tiki14**. However, both notification systems have coexisted untill **Tiki18**, at least, due to the unique strengths (and weaknesses) of each one of them. See **a comparison**



Click to expand

1.1. ENABLE THE FEATURE

Enable the feature in "Admin home > Community"

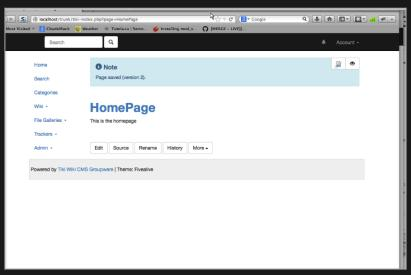


Click to expand

1.2. NOTICE THE CHANGES IN THE INTERFACE

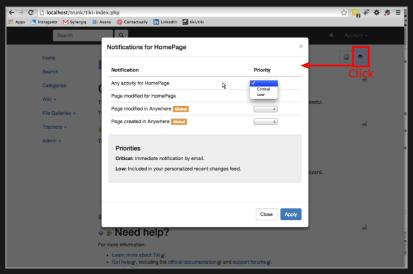
Once the notification is set up, when the page is changed, the notification counter is updated in the top bar.

Once activated, the eye icon above objects provide a single interface to manage all notifications related to the current object, including categories, structures, translations and other object regroupements.



Click to expand

1.3. SET UP SOME NOTIFICATIONS



Click to expand

The notifications allow the users to select the priority of a notification to them, potentially reducing the amount of email noise generated by monitoring too many pages or forum posts.

1.4. VIEW NOTIFICATIONS

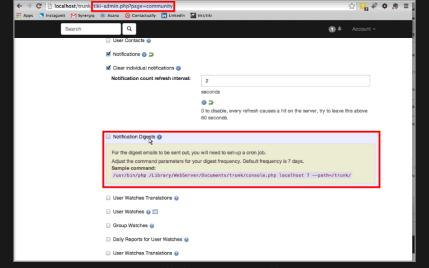
Notifications use the activity stream feature to preserve notifications that were triggered for users. These can be viewed on the website itself or sent as a periodic digest.

1.5. DIGESTS

Notifications can be viewed on the website itself or sent as a periodic digest.

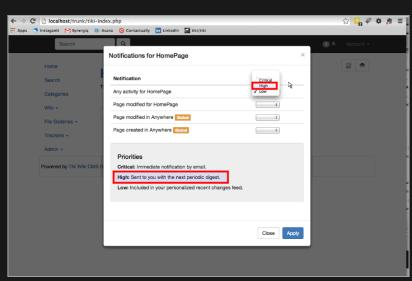
1.5.1. ENABLE THE NOTIFICATION DIGEST

You can enable the feature notification digests:



Click to expand

This way, you can later on set to "High" the choice in the drop down at the user notifications of tiki objects. This way they will get added to the next periodic digest.



Click to expand

RELATED

- Notifications vs Watches
- PluginActivityStream
- Search and List from Unified Index
- Tutorial: User Notifications

Alias names for this page

Notification | Notification Digests | Notifications Digests | NotificationDigests | NotificationsDigests | Digest