ZABBIX TESTS AND CONFIGURATION

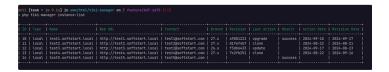
Instance Upgrade:



Create Blank Instance:



Instance list with instance last state:



Instance monitor:

→ php tiki-mar	0.2s] in www/html/ hager instance:mon		
InstanceId	Last Operation	Result	
10 11 12 13 14	upgrade	SUCCESS Unknown Unknown Unknown SUCCESS	

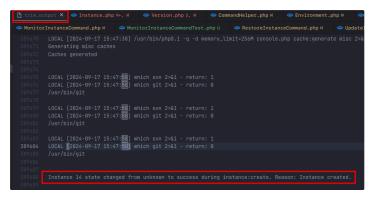
Instance monitor with text output:

dell [took ~ 0.1s] in → php tiki-manager ins No Failures			'AVT-1675 [!?]
dell [took ~ 0.1s] in → php tiki-manager ins Failures:10-upgrade			
dell [took ~ 0.1s] in → php tiki-manager ins		er on 🎖 feature,	
InstanceId Last Op	eration Result		
10 upgrade			
11 clone 12 update	unknown unknown		
13 clone	l unknown l		
14 None			
		er on 🎙 feature,	'AVT-1675 [!?]
Toot Coool			

Test Case:

dell [took ~ 0.1s] in www/html/tiki-manager on ½ feature/AVT-1675 [+ ./vendor/bin/simple-phpunit tests/Command/MonitorInstanceCommandTe PHPUnit 9.5.28 by Sebastian Bergmann and contributors.		hp	
Testing TikiManager\Tests\Command\MonitorInstanceCommandTest		1	(100%)
Time: 00:00.018, Memory: 8.00 MB			
DK (1 test, 4 assertions)			

Logged when instance state changes:



Zabbix Configuration and Test:

After installing the Zabbix we need to add params as below to monitor the instance

1 * Edit the file: /etc/zabbix/zabbix_agentd.conf and add below config at the end of file.

- 2 UserParameter=tiki_manager.monitor[*],[tiki-manager full path]/tiki-manager instance:monitor -i "\$1" -t
 3
- 4 for example:
- 5 UserParameter=tiki_manager.monitor[*],/var/www/html/tiki-manager/tiki-manager instance:monitor -i "\$1" -t



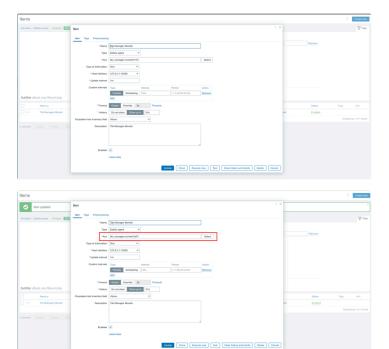
To take effect you might need to restart the Zabbix service

1 sudo service zabbix-server zabbix-agent restart

Go to the Zabbix host list: http://localhost/zabbix/zabbix.php?action=host.list and click on items, it will land on the create item page where you need to create the item as shown:

< → ♂ A ()	http://localhost/zabl	bix/zabbix.php7acti	ion+host.list								* 0 8	012	•
= FHP Sandbox 😧 V													
	Hosts										?	Create host	Import
Zabbo													\n max max
۹			Heat groups Love In			elect State	Ave Ended	Destine					
88 Dashboards						elect Monitored I		Yony Prony group					
🐼 Monitoring 🚽			Name				ANSO: Or						
🚠 Services 🐳			ONS				top	Contains	w value	Remove			
Inventory -							A91						
(A) Reports			Put										
Data collection						Acoly	Read						
Tompiete groupe	Name a Dere	s Papers	Graphs	Discovery	tion biordaya	Provy	Templates			ten Austen	y Agent encryption	10	Tags
Heat groups	Zabbix server Remo		Graphs 28		Neb 127.0.0.1.10		Linux by Zabbix agent,	Zabbia server health		native 2003	Nove		
Tomplates												Displaying	t of 1 found
Hoda	O selected Ensitie Disative												
Maintenance Event correlation													
Discovery													
ZABBIX « S	Items											? 04	ale Bort
Zattor Q	All hosts / Zabbix server Enabl	er Ett Bena 155 Tra	gers 13 Grapha 21	Discovery rules 5	Neb scenarios								7 riter
		Hotpops 1		Select	Type All	~	Tags An	10 O					
88 Deshboards		Hosts 2	abbix server X	Select 1	pe of information All	v	110	0	rtaina 💌 🕯		Battove		
Monitoring -					Halory		AM						
🚠 Services 🕓		Name			Trends		State All		10				
Inventory -		Value mapping		Select.	Update interval		Status All	Enabled Disabled Yes No					
🗈 Reports 🔹 -		value mapping [10		Deed			_	Yes No Yes No					
Data collection							Decovered Al						
Template groups						Apply							
Host groups	Subliter affects only fittered d	ata				Apply	Reset						
Templates	TAGS												
Mantemania	component application 1 compon filesystem / 7 filesystem /variana					a 24 component memory	7 component network 1	1 component os 3 comp	onent raw 1 component	t security 1 component	storage 25 component sys	tem 30 disk rum	e011
Event constation	TYPES												
Discovery	Zablix agent (1 Zablix internal () TYPE OF INFORMATION	 Genuene / Dependent lie 											

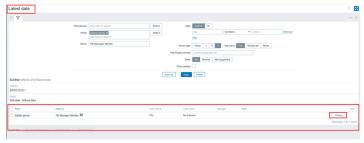
The create item will display a pop-up form that needs to be filled out, we can provide specific instance IDs ["10,12,3"] to monitor only those instances OR we can provide "all" to monitor all instances as shown:



Once you create an item it will be listed and you can see the monitor logs/history as shown:







Zabbix server: Tiki Manager Monitor			? View as Valu	es v	As plain text
			< Zoom ov	r 🔿 🛈 Lait 5	minutes 🛛 🖓 Filter
	Profit Processon	Lest 2 days Last 7 days Last 30 days Last 3 months Last 6 months Last 1 year Last 2 years	Yeslenday Day before yeslenday This day last week Previous week Previous month Previous year	Today Today so far This week This week so far This month so far This month so far This year This year so far	Lest 5 minutes Last 15 minutes Last 30 minutes Last 1 hour Last 3 hours Last 3 hours Last 1 hours Last 12 hours Last 1 day
Tmestamp Value					
2024-09-23 11:58:40 AM No Failures					
2024-09-23 11.07-46 AM To Tallures					
2024-09-20 11:58-88 AM The Failures					
2024-09-23 11:55:46 AM No Failures					
2024-09-23 11:54-40 AM To Tailures					
				0	Displaying 5 of 5 found