

Change Admin Password tab

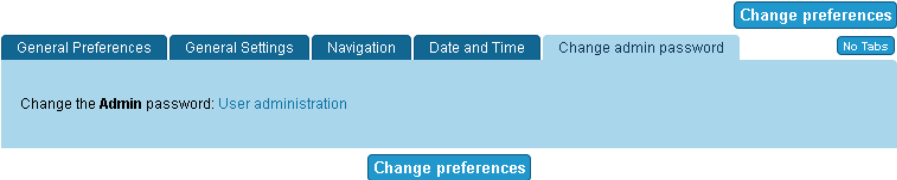
Overview

Use this tab to change the password for your administrator (**Admin**) account.

- Related Topics
- [Date and Time Features](#)
 - [Admin Panels](#)
 - [Password](#)

To Access

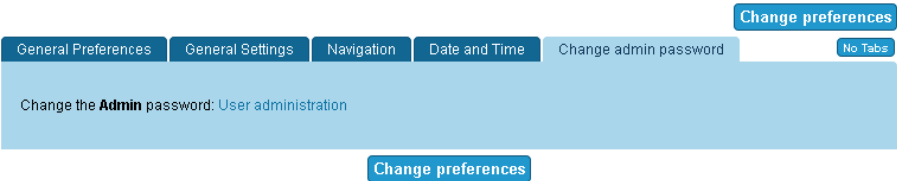
From the [General Admin](#) page, click the **Change Admin Password** tab.



Change Admin Password tab

Setting	Description	Default
Change the Admin password	Link to Admin Users page	

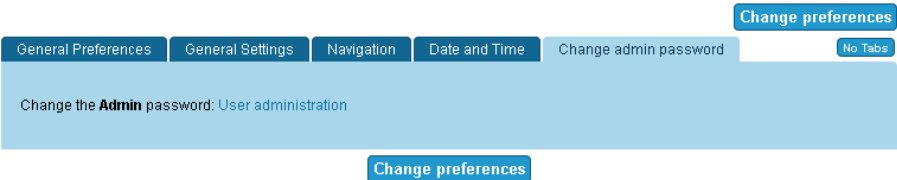
The jQuery Sortable Tables feature must be activated for the sort feature to work.



Change Admin Password tab

Setting	Description	Default
Change the Admin password	Link to Admin Users page	

The jQuery Sortable Tables feature must be activated for the sort feature to work.



Change Admin Password tab

Setting	Description	Default
Change the Admin password	Link to Admin Users page	

The jQuery Sortable Tables feature must be activated for the sort feature to work.

General PreferencesGeneral SettingsNavigationDate and TimeChange admin passwordNo Tabs

Change the **Admin** password: [User administration](#)

Change preferences

Change Admin Password tab

Setting	Description	Default
Change the Admin password	Link to Admin Users page	

The jQuery Sortable Tables feature must be activated for the sort feature to work.

General PreferencesGeneral SettingsNavigationDate and TimeChange admin passwordNo Tabs

Change the **Admin** password: [User administration](#)

Change preferences

Change Admin Password tab

Setting	Description	Default
Change the Admin password	Link to Admin Users page	

The jQuery Sortable Tables feature must be activated for the sort feature to work.