Banning

This feature allows you to limit who can access what features based on the user name or IP address of the computer they use.

1.1. Introduction

It is handy to block wiki spammers if your site has registered or anonymous editing permissions, or spammers to any of most of the other features in Tiki.

To enable the feature go to:

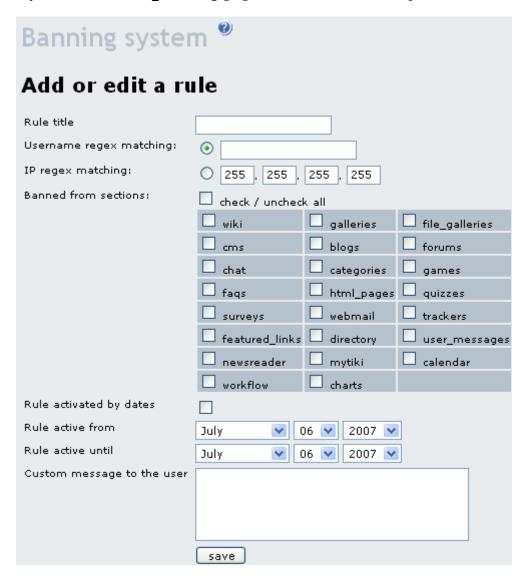
• "Admin home > Log in" and "Admin home > Security"

1.2. Manage banning rules

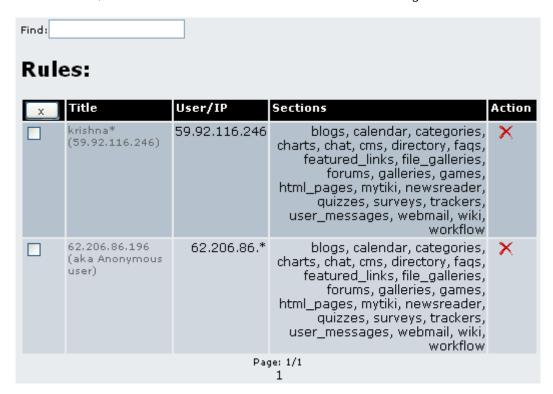
Once activated, you can access the **Banning** admin page under the **Admin** menu



That link will lead you to tiki-admin_banning.php, which will show this options:



Once a new rule is created, it will be listed below under the list of banning rules:



1.3. Where to get ip information from

You can find out spammer IP addresses by viewing the history (**History** button) of a wiki page that was spammed by that person. The IP address appears next to the user name in the list of changes made to the page.

You can also find the ip at the action log interface.

1.4. Import / export banning rules as csv files

Since Tiki8 banning rules can be exported as csv files, and imported into other tiki sites. You can also customize them by hand off-tiki, and import them again in the same Tiki site.

1.5. Multiple banning of comment spammers

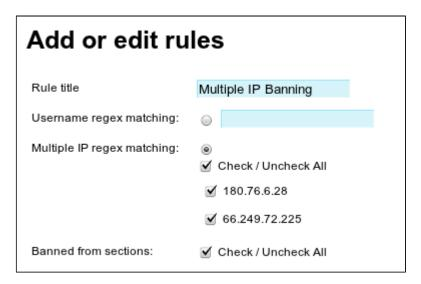
You can ban the ips of comment spammers directly from the admin comments interface.

1.6. Multiple banning spammers from Action Log data

There is an option to allow the selection of multiple items shown in the action log interface, and sending that information of their ip's to the banning feature, with the minimum number of clicks to have multiple ip's banned at once. This way, after this action:



you can directly customize the parameters of the banning for those ip associated with the actions you selected in the previous step:



1.7. Multiple banning from user registrations

Since Tiki 14.0, admins can easily ban multiple IPs from spam user registrations directly with just a few clicks. They can also optionally remove the user accunts and their user tracker items, as well as their user pages.

related

- Spam Protection
- Tutorial: How to Ban many IP from fake registrations

Alias names for this page

- ban
- kick
- reject
- exclude
- block
- Banning System
- Banning+System