

기능

Tiki 는 **FOSS 웹 어플리케이션**으로써 가장 많은 내재된 기능을 지니고 있습니다. PHP/MySQL 응용프로그램의 범위를 넘어서는 기능에 관하여서는, 다음을 참조하십시오: **티키 수트 (통합된 웹과 데스크톱 수트)**.

적은 수의 기능을 포함하고 사용자에게 써드파티 애드온을 설치하도록 권장하는 기타 오픈소스 프로젝트와 달리, 티키 커뮤니티는 메인 코드 베이스에 다양한 기능을 포함합니다. 이는 업그레이드 시, 기존의 기능이 망가지지 않는다고 안심을 하시도록 돕게 되는 것입니다. 이는 또한 다양한 기능을 긴밀하게 통합하는 것을 허용하며, 다른 기능들 간의 콘텐츠를 재사용하는 것을 손쉽게하도록 합니다. 예를 들면, **위키 문법**을 응용프로그램 전반에 걸쳐 사용할 수 있습니다: 위키 페이지는 물론, 게시판 포스팅, 및 기타 등등에서 사용가능합니다. **Tiki 모델**에 관하여 더 많은 내용을 확인하실 수 있습니다.

티키는 커뮤니티에 의하여 지속적으로 개발 중인 상태에 있기 때문에, 모든 기능이 완전히 개발된 것은 아닙니다. 이 페이지는 티키가 귀하에게 알맞는 도구인지를 판단하는 것을 돕고자 각 기능에 대한 등급 시스템을 제공합니다.

아래의 등급은 **최신 안정화 버전**에 대한 것입니다. 다음 메이저 버전은 이러한 기능들에 대하여 향상을 지속적으로 추가할 것이며, 새로운 기능 또한 제공할 것입니다.

등급 시스템

A: 뛰어남 - **B:** 아주 좋음 - **C:** 좋음 - **D:** 나쁨 - **E:** 아주 나쁨

티키 커뮤니티에 의한 주관적 자체 평가

- 설치/관리 UI: 이 기능을 설치하기에 얼마나 쉬운가 / 직관적인가?
- 최종 사용자 UI: 설치가 되고나면 최종 사용자에게 얼마나 쉬운가/ 직관적인가? (was it worth it?)
- 안정성: 얼마나 많은 버그가 남아있는가?
- 기능세트 / 강력함: 다른 오픈 소스 앱들과 비교하여 이 기능은 어떠한가? *이 필드가 기본 정렬 순서입니다*

컨텐츠 기능

File Gallery

Storage and sharing via download or display in pages, of images, videos, and other file types . Supports check-in and check-out (lock), versions, etc. *Developer site:*



Self-evaluation Ratings

- Features: **A**
- Stability: **A**
- Setup and administration: **A**
- End-user usability: **B**

[▲Top of page](#)

Calendar

Events calendar with public, private and group channels *Developer site:*



Self-evaluation Ratings

- Features: **A**
- Setup and administration: **B**

- Stability: **B**
- End-user usability: **B**

[▲ Top of page](#)

File Gallery

File Galleries enable secure and efficient uploading, storage, downloading and other serving of all types of files including images, videos, podcasts, text and PDF documents and more. *Developer site:* [🔧](#).

Self-evaluation Ratings

- Features: **A**
- Stability: **B**
- Setup and administration: **B**
- End-user usability: **C**

[▲ Top of page](#)

Trackers

Facts and figures storage and retrieval. A forms and database generator, with reporting. Can be used for a bug tracker, item database, issue tracker, etc *Developer site:* [🔧](#).

Self-evaluation Ratings

- Features: **A**
- Stability: **B**
- Setup and administration: **B**
- End-user usability: **A**

[▲ Top of page](#)

Wiki

Collaboratively authored documents with history of changes. Tiki's wiki has all the features you could want from a first-rate wiki. Ex.: attach files, comments, history, images, warn on edit, page locking, powerful wiki syntax, alternative WYSIWYG editor, etc. *Developer site:* [🔧](#).

Self-evaluation Ratings

- Features: **A**
- Stability: **A**
- Setup and administration: **A**
- End-user usability: **A**

[▲ Top of page](#)

Maps

Maps can be created and displayed using OpenLayers and OpenStreetMap. *Developer site:* [🔧](#).

Self-evaluation Ratings

- Features: **A**
- Stability: **B**
- Setup and administration: **B**
- End-user usability: **B**

[▲ Top of page](#)

Kaltura Video

Video management *Developer site:* [🔧](#).

Self-evaluation Ratings

- Features: **A**
- Stability: **B**
- Setup and administration: **C**
- End-user usability: **B**

[▲ Top of page](#)

My Account

Provide content organization and communication tools for registered users

[Bookmark](#), User Preferences, [Watch](#), [User Menu](#), [Task](#), [Inter-User Messages](#), [User Files](#), [Notepad](#) and [Mini Calendar](#)

Developer site: [🔧](#).

Self-evaluation Ratings

- Features: **B**
- Stability: **C**
- Setup and administration: **A**
- End-user usability: **A**

[▲ Top of page](#)

Articles

Articles can be used for date-specific news and announcements. You can configure articles to automatically publish and expire at specific times or to require that submissions be approved before becoming "live." In addition to [categories](#) and [tags](#), articles include their own unique classification system of Topics and Types. *Developer site:* [🔧](#).

Self-evaluation Ratings

- Features: **B**
- Stability: **B**
- Setup and administration: **B**
- End-user usability: **B**

[▲ Top of page](#)

FAQ

Create pages of frequently asked questions and answers. *Developer site:* [🔧](#).

Self-evaluation Ratings

- Features: **B**
- Stability: **B**
- Setup and administration: **B**
- End-user usability: **B**

[▲ Top of page](#)

Surveys


Create questionnaires with multiple-choice or open-ended questions. *Developer site:* [🔧](#).

Self-evaluation Ratings

- Features: **B**
- Stability: **B**
- Setup and administration: **A**
- End-user usability: **A**

[▲ Top of page](#)

Quizzes


Create timed quizzes with recorded scores. *Developer site:* .

Self-evaluation Ratings

- Features: **B**
- Stability: **C**
- Setup and administration: **D**
- End-user usability: **C**

 [Top of page](#)

Blogs


Multiple blogs can be created with various author and display configurations, etc. *Developer site:* .

Self-evaluation Ratings

- Features: **B**
- Stability: **A**
- Setup and administration: **A**
- End-user usability: **A**

 [Top of page](#)

Featured Links

Simple menu system which can optionally add an external web page in an iframe *Developer site:* .

Self-evaluation Ratings

- Features: **B**
- Stability: **A**
- Setup and administration: **B**
- End-user usability: **A**

 [Top of page](#)

Tasks

A site user's to-do list. Tasks can be sent to other users. Also, there can be shared group tasks. *Developer site:*




Self-evaluation Ratings

- Features: **B**
- Stability: **B**
- Setup and administration: **B**
- End-user usability: **B**

 [Top of page](#)

Slideshows

Turn a wiki page into slideshow (each slide is the wiki content only, without "chrome") by using more than one title bar in the page, or make a multi-page slideshow from a [structure](#). *Developer site:* .

Self-evaluation Ratings

- Features: **B**
- Stability: **B**
- Setup and administration: **C**
- End-user usability: **B**

BigBlueButton

Open source instruction-focused real-time collaboration tool. (Audio/Video/Screensharing/Chat) *Developer site:* [🔧](#).

Self-evaluation Ratings

- Features: **B**
- Stability: **B**
- Setup and administration: **C**
- End-user usability: **A**

[▲ Top of page](#)

Screencasts (Feature removed in Tiki 17)

This permits capturing the device screen and uploading to Tiki. An image is produced (that you can then draw on), or short video with sound. The jCapture applet is used. *Developer site:* [🔧](#).

Self-evaluation Ratings

- Features: **B**
- Stability: **C**
- Setup and administration: **A**
- End-user usability: **A**

[▲ Top of page](#)

Messages

Internal (within the site) messages from one site user to another. *Developer site:* [🔧](#).

Self-evaluation Ratings

- Features: **B**
- Stability: **A**
- Setup and administration: **A**
- End-user usability: **A**

[▲ Top of page](#)

Webmail

Provides a webmail interface for site users' own IMAP or SMTP accounts. The Webmail tool has been massively improved since in [Tiki20](#). Please see [Email as a first-class citizen](#) *Developer site:* [🔧](#).

Self-evaluation Ratings

- Features: **B**
- Stability: **C**
- Setup and administration: **C**
- End-user usability: **B**

[▲ Top of page](#)

MiniChat

Real-time group text chatting *Developer site:* [🔧](#).

Self-evaluation Ratings

- Features: **C**
- Stability: **B**
- Setup and administration: **A**
- End-user usability: **C**

Inter-User Messages

Enable users to send internal messages to each other (like email but internal to the Tiki site). A message can be broadcast to multiple users in a Tiki group or to all site users if the appropriate permissions are granted. *Developer site:* [🔧](#).

Self-evaluation Ratings

- | | |
|-----------------------|--------------------------------------|
| • Features: C | • Setup and administration: B |
| • Stability: A | • End-user usability: B |

[▲Top of page](#)

Spreadsheet

Spreadsheets supporting calculations and charts, import/export, etc. *Developer site:* [🔧](#).

Self-evaluation Ratings

- | | |
|-----------------------|--------------------------------------|
| • Features: C | • Setup and administration: A |
| • Stability: C | • End-user usability: A |

[▲Top of page](#)

Directory (links)

User-submitted Web links *Developer site:* [🔧](#).

Self-evaluation Ratings

- | | |
|-----------------------|--------------------------------------|
| • Features: C | • Setup and administration: A |
| • Stability: A | • End-user usability: A |

[▲Top of page](#)

Newsletters

Create and send email newsletters (plain text and HTML) to subscribed site users and other individuals. *Developer site:* [🔧](#).

Self-evaluation Ratings

- | | |
|-----------------------|--------------------------------------|
| • Features: C | • Setup and administration: A |
| • Stability: B | • End-user usability: A |

[▲Top of page](#)

Forums

Forums are online discussions organized by topic (or thread). Tiki forums feature threaded or flat views, file attachments, moderation and queuing, monitoring (subscription) of particular forums or topics, and full usage of wiki syntax. *Developer site:* [🔧](#).

Self-evaluation Ratings

- Features: **C**
- Stability: **B**
- Setup and administration: **B**
- End-user usability: **C**

[▲Top of page](#)

Live Support

One-on-one chat with customer or other individual *Developer site:* [🔧](#).

Self-evaluation Ratings

- Features: **C**
- Stability: **C**
- Setup and administration: **C**
- End-user usability: **B**

[▲Top of page](#)

HTML Pages

Static and dynamic HTML content. Note: HTML can be used in wiki pages. This is a separate feature.

Developer site: [🔧](#).

Self-evaluation Ratings

- Features: **C**
- Stability:
- Setup and administration: **B**
- End-user usability: **A**

[▲Top of page](#)

User Files

Users upload files and store them in their Tiki personal space; they can then download the files. *Developer site:* [🔧](#).

Self-evaluation Ratings

- Features: **C**
- Stability: **B**
- Setup and administration: **C**
- End-user usability: **C**

[▲Top of page](#)

Notepad

Users can write, upload, download and read notes. Notes can be read as raw text files or as wiki pages interpreting the wiki markup syntax. The user-quota that admin can control is used to set the maximum size that user notes can take. *Developer site:* [🔧](#).


Self-evaluation Ratings

- Features: **C**
- Stability: **B**
- Setup and administration: **B**
- End-user usability: **B**

[▲Top of page](#)

User Pages

This provides each user with a personal wiki page that only he/she can edit. All User Pages have a similar,


configurable name that includes the user name. *Developer site:* .

Self-evaluation Ratings

- Features: **C**
- Stability: **A**
- Setup and administration: **A**
- End-user usability: **B**

 [Top of page](#)

Shoutbox

Quick comment (graffiti) box. Like a group chat, but not in real time. *Developer site:* .

Self-evaluation Ratings

- Features: **D**
- Stability: **A**
- Setup and administration: **A**
- End-user usability: **A**

 [Top of page](#)

Contact us

Basic form for site visitors to send a message to the site admin. *Developer site:*



Self-evaluation Ratings

- Features: **D**
- Stability: **A**
- Setup and administration: **E**
- End-user usability: **A**

 [Top of page](#)

Friendship Network


Users can designate other users as "friends" using either the "follow" or "like" method. *Developer site:* .

Self-evaluation Ratings

- Features: **D**
- Stability: **B**
- Setup and administration: **C**
- End-user usability: **B**

 [Top of page](#)





Shopping Cart







A simple shopping cart feature - Information on products or services can be maintained in wiki pages or trackers with display via [Pretty Tracker](#)) and purchases added to [Module Cart](#) through the [PluginAddToCart](#) and sent to the [payment](#) page. *Developer site:* .

Self-evaluation Ratings

- Features: **D**
- Stability: **B**
- Setup and administration: **B**
- End-user usability: **B**

 [Top of page](#)






| Feature name and link | Description | Dev (Bug reports & Feature requests) | Setup and admin UI | UI end user | Stability | Feature-set and power |
|-------------------------------|--|---|--------------------|-------------|-----------|-----------------------|
| Categories | Global category system. Items of different types (wiki pages, articles, tracker items, etc) can be added to one or many categories. Categories can have permissions. |  | B | B | B | A |
| Menus | Menu items are filtered by permission, by group or activation of relevant feature. Both Bootstrap and Superfish CSS/jQuery menus are supported. |  | C | A | B | A |
| Look and Feel | The site can be customized or personalized using the admin interface, to set the site title, logo and so on. No need for editing PHP or Smarty TPL files. |  | B | A | B | A |
| Modules | Boxes for content, typically on the left or right of a portal-style site but can be placed anywhere, even in page content, with or without a visual frame. Very useful for navigation and content re-use. Over 100 built-in modules are available, and site admins can create their own. |  | A | A | B | A |










| Feature name and link | Description | Dev (Bug reports & Feature requests) | Setup and admin UI | UI end user | Stability | Feature-set and power |
|----------------------------------|--|---|--------------------|-------------|-----------|-----------------------|
| Structure | In Tiki terminology, a structure is a hierarchy for wiki pages. Structures have navigational features such as breadcrumb links and menus; also enabled is printing all pages in the structure and in order. |  | B | B | A | A |
| Semantic Links | Going beyond Backlinks , allows to define some semantic relationships between wiki pages |  | C | C | B | B |
| Bookmarks | User bookmarks let users bookmark internal or external pages, create folders and organize their personal bookmarks in folders. Bookmarks can be cached if that option is enabled. A module is provided to let the users see their bookmarks, navigate through them, and add new bookmarks. |  | C | C | C | C |
| Custom Home (Removed in Tiki 15) | This feature was made redundant by the ability, via PluginLayout, etc., to fully customize a standard wiki page to use as the Homepage. |  | B | | A | C |
| Meta Elements | Administer your meta tags via the admin panel (no FTP transfers necessary). |  | B | | A | C |
| Search Engine Optimization | Tiki is search engine friendly. For a Tiki site running on Apache web server, the .htaccess file enables short, meaningful URLs. |  | | | | C |









| Feature name and link | Description | Dev (Bug reports & Feature requests) | Setup and admin UI | UI end user | Stability | Feature-set and power |
|-----------------------|--|---|--------------------|-------------|-----------|-----------------------|
| User Menu | Add personal items to the User Menu section in the application menu. |  | | | | unrated |

Transversal 기능

이들은 다양한 콘텐츠 영역에 걸쳐 적용될 수 있는 기능들입니다.

| Feature name and link | Description | Dev (Bug reports & Feature requests) | Setup and admin UI | UI end user | Stability | Feature-set and power |
|-----------------------|--|---|--------------------|-------------|-----------|-----------------------|
| Workflow | Workflow is provided by means of category transitions and other configuration settings. |  | C | | B | A |
| i18n | i18n (or internationalization) - Tiki is translated in 20 languages. Handles multilingual navigation & content. Can keep track of translation (de)synchronization. http://wiki-translation.com |  | C | B | B | A |
| Compression | Transparently compress your pages on-the-fly. |  | A | A | B | A |
| Themes | Thirty-three visual themes are included and several have theme options (color variants). And, with Bootstrap compatibility, it is straightforward to create your own. Tiki themes are visual layers only and so avoid the possibility of introducing a security vulnerability. |  | A | A | A | A |
| News Feeds | Outgoing RSS feeds can be generated, and external RSS feeds can be subscribed to. |  | B | B | B | A |


| Feature name and link | Description | Dev (Bug reports & Feature requests) | Setup and admin UI | UI end user | Stability | Feature-set and power |
|--|---|---|--------------------|-------------|-----------|-----------------------|
| Search | Configurable site search engine that indexes content of many features |  | B | B | B | A |
| Interaction with popular external software, services or websites | For example: Google video , Google Maps , YouTube , Skype , Google AdSense , Mindmap and many more! |  | | | | A |
| Workspaces | Workspaces permit you to segment a Tiki instance into smaller restricted-access sections with unique preferences, themes, etc. |  | D | B | B | A |
| Comments | Comment posting available for many features (wiki pages, articles, blogs, forums, etc) |  | B | B | B | B |
| Mobile | Tiki uses the Bootstrap CSS framework by default for responsive web design - pages conform to the display size of all desktop and mobile devices. |  | B | B | B | B |
| Watch | Site users can mark a page or other object to be notified by email when it is updated. |  | B | B | C | B |
| Mail-In | Submit wiki pages or articles via e-mail. |  | C | C | C | B |
| Tags | Wiki pages, articles, and so on can be given tags (aka freetags or folksonomy tags) for quick ad hoc content categorization. |  | A | B | C | B |
| Social Networks | Integrates popular social networks (such as Facebook , Twitter , Linkedin or Google+) into Tiki. |  | B | B | B | B |




| Feature name and link | Description | Dev (Bug reports & Feature requests) | Setup and admin UI | UI end user | Stability | Feature-set and power |
|-------------------------------|--|---|--------------------|-------------|-----------|-----------------------|
| Print | Includes printing pages, groups of pages, and PDF documents. |  | B | B | B | B |
| Statistics | Site-wide statistics for many features. Referrer stats and search stats also available. |  | B | B | C | C |
| Banners | Insert, track, and manage advertising banners. |  | B | A | B | C |
| Rating | Lets users vote on wiki pages & tracker items |  | D | B | D | C |
| Contribution | Allow selecting, reporting and exporting the type of contributions made by site users. |  | A | A | B | C |
| Score | If appropriate for the site, this feature implements a game approach to motivate people to participate in the online community. Users are given points for things they do in the site, like writing or reading an article, starting a new topic in a forum, voting in a poll, etc. They also earn points by having his/her blogs and articles read and commented on. Then the users will be able to see their position in a ranking. |  | | | | C |
| Accessibility | Not so much a feature as a value, web accessibility is prioritized in Tiki. |  | | | | C |
| Tell a Friend | With this feature activated, to share pages, a link "Email this page" is added at the top of all pages. |  | B | B | B | C |






| Feature name and link | Description | Dev (Bug reports & Feature requests) | Setup and admin UI | UI end user | Stability | Feature-set and power |
|-----------------------|--|--------------------------------------|--------------------|-------------|-----------|-----------------------|
| Community | Configure site community settings such as user identity and participation details, and social interaction settings. | | B | B | B | C |
| Color Modes | Color modes enable website users to select an alternative color scheme. Initially in Tiki 26, users can switch between light, dark, and auto (auto mode means following the preference set in the user's browser). In Tiki 26.1, the ability to add custom color modes via Look and Feel admin controls will be added. | | C | B | C | C |


텍스트 영역 기능

이들은은 위키 페이지, 블로그, 기사, 및 게시판과 같은 모든 텍스트 입력 영역 내부에서 사용될 수 있는 기능들입니다.





| Feature name and link | Description | Dev (Bug reports & Feature requests) | Setup and admin UI | UI end user | Stability | Feature-set and power |
|-----------------------|--|---|--------------------|-------------|-----------|-----------------------|
| Wiki Plugins | Over 100 built-in plugins extend the function of wiki syntax with more specialized commands. It is very easy to create your own plugins with plugin alias or from scratch. |  | B | B | B | A |







| Feature name and link | Description | Dev (Bug reports & Feature requests) | Setup and admin UI | UI end user | Stability | Feature-set and power |
|---|---|---|--------------------|-------------|-----------|-----------------------|
| Wiki Syntax | Apply formatting and styling to text directly or via editor toolbar buttons; no need for HTML. Strong help feature and usable throughout various features such as blogs and articles, not just in the wiki! |  | B | B | B | A |
| Toolbars | The edit page toolbar enables styling text, adding an image, Makes using wiki syntax easy. Custom buttons can be added, and toolbars can be customized for the various sections of the site. |  | C | C | B | A |
| PluginModule | Insert a content or functionality module in any editable-text area of the site, such as a wiki page, article, etc. | | B | C | B | B |
| External Wikis | Create links easily with other wikis. | | B | B | A | C |
| Automatic Table of Contents | Automatically generate and display a table of contents based on page titles within a structure (toc), or from the headings on a page (maketoc). | | A | C | A | C |
| Random Taglines | Taglines (aka "cookies" or "fortune cookies") drawn randomly and displayed. |  | B | B | A | C |








| Feature name and link | Description | Dev (Bug reports & Feature requests) | Setup and admin UI | UI end user | Stability | Feature-set and power |
|-----------------------|---|---|--------------------|-------------|-----------|-----------------------|
| Hotwords | If enabled, wiki pages are parsed and some words are automatically converted to HTML links. |  | | | | C |
| Cache | External URLs can be cached inside Tiki - this is possible for links from the Wiki as well as for the User Bookmarks |  | B | B | A | C |
| Content Template | Create and select reusable text or layout code when editing a wiki page, article, or newsletter to have a consistent look and feel and/or content. |  | B | B | B | C |
| Polls | Make and manage lists of options to be voted on; polls are displayed in a module (in left or right column or other module zone, in wiki pages, etc.). |  | B | A | C | C |
| Dynamic Variable | Snippets of text which can be reused throughout Tiki. |  | C | | | C |


| Feature name and link | Description | Dev (Bug reports & Feature requests) | Setup and admin UI | UI end user | Stability | Feature-set and power |
|-----------------------|--|---|--------------------|-------------|-----------|-----------------------|
| Copyright | The Copyright Management System (or ©MS) is a way of licensing your content and displaying that license information, such as under an open or free content license. By switching this feature on, you can define a content license for all your wiki content, associate copyright notices with individual pages and display a full license for printing. |  | D | | | C |

관리 기능




| Feature name and link | Description | Dev (Bug reports & Feature requests) | Setup and admin UI | UI end user | Stability | Feature-set and power |
|-------------------------|--|---|--------------------|-------------|-----------|-----------------------|
| Permissions | Different rights can be assigned to groups. (ACLs) |  | C | | A | A |
| Theme Control | Visual themes can be flexibly assigned per user group, site section, content category, and so on. |  | A | A | A | A |
| Cache | Tiki uses the built-in cache of the Smarty template engine . |  | A | A | B | A |
| External Authentication | Can use LDAP (Active Directory), PAM, Auth , Http web server , CAS or Shibboleth . |  | B | A | B | A |

| Feature name and link | Description | Dev (Bug reports & Feature requests) | Setup and admin UI | UI end user | Stability | Feature-set and power |
|--------------------------------------|---|---|--------------------|-------------|-----------|-----------------------|
| Installation | Tiki site installation is a simple process of going through the steps of a wizard, and post-install configuration also offers wizard options. |  | A | | A | A |
| User Administration | Great flexibility in handling user registration, logging in, and banning of users, should that be necessary. |  | A | A | A | A |
| Groups | The three default groups (anonymous, registered, and admin) can be added to freely as needed for the site. Groups can inherit other groups' permissions, to simplify access management. |  | A | A | A | A |
| Manager | A combination of shell and PHP scripts to install, update, backup and monitor (check security of) a large number of Tiki installations (instances). |  | D | | C | A |
| Profiles | In Tiki terminology, a "profile" is a set of site configuration preferences and website item creation instructions that are applied as a group. |  | A | A | B | A |
| Communication Center | Send/receive objects to and from other Tiki-powered sites |  | B | A | A | B |


| Feature name and link | Description | Dev (Bug reports & Feature requests) | Setup and admin UI | UI end user | Stability | Feature-set and power |
|-------------------------------|---|---|--------------------|-------------|-----------|-----------------------|
| Intertiki | Authenticate users and grant them appropriate permissions at a "slave" Tiki site based on user data from an external "master" Tiki site. (This is used at the Tiki project sites, for example.) |  | D | C | D | B |
| Banning | Block access from individual IPs or ranges of IPs. |  | A | A | A | B |
| Edit Template | Edit the Smarty template files that Tiki is built with via the admin control panel. |  | B | | C | B |
| Connect | Various tools for communication with the Tiki Community, developers, other Tiki site admins and users. |  | B | B | B | B |
| Edit CSS | Existing stylesheets can be edited (via the browser), with the new stylesheet suffixed with the editor's user name. |  | B | B | E | C |
| Action Log | Track user activity on the basis of a single user or multiple users, groups or categories. |  | B | B | B | C |
| Payments | Enables the requesting and management of payments (invoicing), and connects payments to other features. |  | C | B | B | C |





| Feature name and link | Description | Dev (Bug reports & Feature requests) | Setup and admin UI | UI end user | Stability | Feature-set and power |
|-----------------------|---|---|--------------------|-------------|-----------|-----------------------|
| Packages | External software packages installation and management via Composer . |  | B | B | C | C |

프로그래머를 위한 고급 기능

| Feature name and link | Description | Dev (Bug reports & Feature requests) | Setup and admin UI | UI end user | Stability | Feature-set and power |
|-----------------------|--|---|--------------------|-------------|-----------|-----------------------|
| Integrator | Automatically import external HTML pages into Tiki. |  | D | B | B | B |
| Debugger Console | Debugger Console |  | | | | B |
| Web Services | Can receive web services via JSON or YAML. |  | D | | C | B |

기타

| Feature name and link | Description | Dev (Bug reports & Feature requests) |
|--|--|---|
| We eat our own DogFood | Tiki is a community. Tiki is a software. The Tiki community is recursively using and improving the Tiki software, which is used to support the community as well as to make available to the general public. |  |
| Open Development | Written and maintained by an active and international community of volunteer contributors. While many developers offer consulting services, no company controls the development. Think of Tiki as applying the wiki way not just to content but also to software development. YOU are invited to participate!" Please read more about the Tiki Model | |

| Feature name and link | Description | Dev (Bug reports & Feature requests) |
|--|--|--|
| Open standards and protocols | Tiki developers are Tiki users too and prefer open protocols and standards - http://tiki.org/TikiStandards . | |
| Platform independence | Tiki runs wherever PHP runs, on Linux, Mac, Windows and many more other operating systems. |  |
| Browser Compatibility | On the client side, all you need is a Web browser running on a desktop computer, laptop, tablet, or smartphone. |  |
| Documentation | Tiki's documentation is a wiki (of course!). So you can participate! There are links from your installed Tiki application directly to the corresponding documentation wiki page. As the documentation is constantly being updated and organized, broken links may sometimes occur. Please bear with us and feel free to participate! |  |
| External Libraries | Tiki makes good use of existing and active open source projects such as Zend Framework, Smarty, MySQL, PHP, jQuery, Bootstrap, CKeditor, etc. |  |

일반 메모:

티키 기능에 관하여

티키가 즉시 사용 가능 한 기능들을 많이 제공하는 이유로, 이는 심지어는 경험이 풍부한 사용자 혹은 관리자에게도 버거워 보일 수도 있습니다. 티키는 다른 응용프로그램의 전통적인 CMS 및 포털 기능을 전부 포함하고 있지만 다른 곳에서는 제공되지 않는 기능도 포함합니다. 티키는 세밀하게 설정이 가능하며 모듈화 되어 있습니다; 모든 기능은 선택이 가능하며 티키의 브라우저 기반의 인터페이스로 관리가 가능합니다.

무엇이 티키를 남다르게 하는가? 긴밀하게 통합되어 있는 모든 기능들.

커뮤니티

티키 위키 CMS 그룹웨어 전체는 매우 활동적인 프로젝트입니다. 평균적으로, **매 2시간마다** (버그 수정과 새 기능 추가와 같은) 코드에 커밋이 있습니다. **200 명이 넘는 분들이 소스 코드에 기여를 하셨습니다.** 이런 수많은 사람들의 기여자들로 인하여, 기능이 갈수록 진화하며 나아지고 있습니다. 티키는 오픈 소스 프로젝트이기때문에, **귀하께서 참여하실 수 있습니다** 그리고 더 나아지도록 도우실 수 있습니다!

본 평가 사용하기

기능들에 대한 이 자체 평가는 티키를 설치한 후 무엇을 예측할 수 있을지에 대하여 알 수 있도록 돕기위한 것입니다. 많은 기능들이 광범위하게 사용되고 매우 안정적입니다. 어떤 것들은 새로우며 실험적입니다. 어떤 것은 더 이상 유지되지 않으며 제한된 기능만을 가지고 있을 수도 있습니다. 시작하시는 분들에게 대하여, **A** 혹은 **B**로 등급이 매겨진 기능들만을 사용하시라고 권장해드립니다; 이들이 가장 안정적입니다. 기능과 등급은 **티키의 최신 안정화 버전**에 기반하고 있습니다.

이 평가 내용 갱신 하기

이 자체 평가 내용을 갱신하고 향상해주시려면, **로그인** 해주십시오, 그리고 기능의 이름을 클릭하여 주십시오. 그

러면 그 어떠한 누락된 정보를 완성시켜주실 수 있으며, 틀렸다고 느끼시는 정보를 변경하실 수도 있습니다. 예를 들면, 어떤 기능이 **D** 대신 **B**를 받아야 마땅하다고 생각하신다면, 변경하실 수 있습니다. 해당 기능에 대하여 댓글을 추가하실 수도 있습니다.

주의: 모든 변경내역은 [프로젝트 관리자](#)에 의하여 검토될 것이며, 필요한 경우 편집되거나 수정될 수 있습니다.

버그를 보고하거나 새 기능 혹은 향상을 요청하시려면 저희의 [버그와 희망사항 트래커](#)를 사용하여 주십시오.

없는 기능들

이 페이지는 모든 기능을 나열하지 않고 있습니다. 예를 들면, 수 많은 [플러그인](#)들이 이 자체-평가에는 없습니다.

지금쯤이면 (여기까지 읽으셨다면!), "우와, 이게 못하게는게 뭐지? 라고 생각하실 것입니다. 티키의 일부가 아닌 기능들의 목록에 대하여 "[티키 내부에서 없는 주요 기능들](#)"을 읽어보십시오.

표준 및 다른 서비스와 응용프로그램과의 통합

다음을 살펴보십시오: 수십개의 예제가 잇는 [상호 운용성](#) 문서

커뮤니티 조직 및 우선 순위

다음을 살펴보십시오: [SWOT](#)